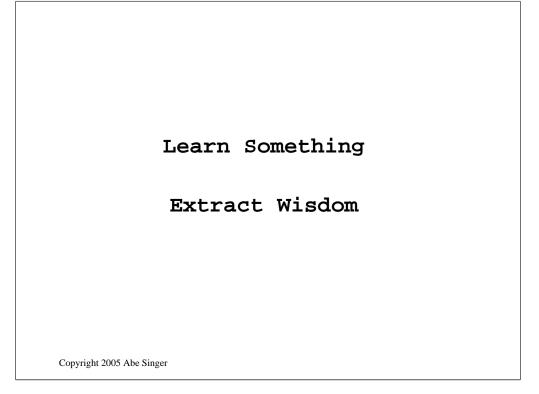
Building a Logging Infrastructure

Abe Singer

Copyright 2005 Abe Singer



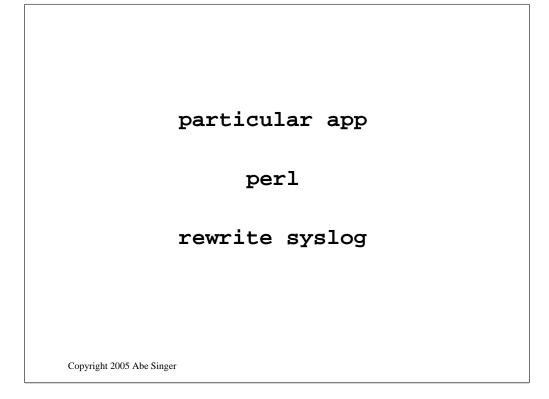
What are we here for?

to learn about how to better generate, collect, store, and analyze logs

Ultimate goal: to extract wisdom, to learn more about your network

This book describes how to build an infrastructure to collect, preserve, and extract useful information from your computer operating system and application logs. We will focus primarily on UNIX *syslog*, with some discussion of Windows logging and other sources of log data. Logfiles hold a wealth of information, from resource utilization diagnostics to problems with hardware and software, security problems, and forensic traces of intrusions. [examples are heavily weighted towards security issues, but we provide some examples of resource and diagnostic monitoring.[i]

[i] For a couple of reasons. First, it's what people most often ask about; second, logs are often underrated as a source of security information.



what we're not here for

The goal of this presentation is *not* to teach you how to interpret log files from any particular system (how would we pick?),

how to write Perl scripts, or how to rewrite syslog.

It's to provide an overview of the sorts of things your logfiles can tell you – how an archetypal UNIX log system (*syslog*) works – how to consolidate your UNIX and Windows XP/2000 logging – and how to monitor your network for intrusion detection, forensic analysis and chaos reduction.

lots of data

what's happening on system

Copyright 2005 Abe Singer

why logs are useful

Logs have a wealth of data Tell you what's happening on the machine

sometimes they even tell you why

Operating systems and the applications they host generate records for a lot of their activities – some indicate administrative activity, some record details of normal operations, some give you information on unusual events. Logs help *tell you what's happening on your systems*. Sometimes the machines even tell you *why* they're doing those things, which is really useful.

security

resource managment

troubleshooting

(non-)repudiation

Copyright 2005 Abe Singer

logs are good for security

Can help detect intrusions, probes

can be used for policy enforcement

Logs are critical for detecting and responding to intrusions, attempted intrusions, and other not-so-nice behavior. Off-the-shelf operating systems and applications typically need some tuning to make them more effective at recording malicious activity,

With some simple configuration changes on your computers, you can detect port scans and other probes, letting you know when malicious attackers are looking for weakness in your defenses.

are good for resource management

can identify what's running on your network

measure utilization

uptime, etc.

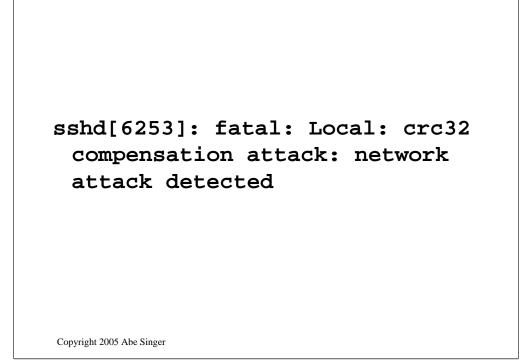
can discover failures

NOTICE: alloc: /: file system full

Copyright 2005 Abe Singer

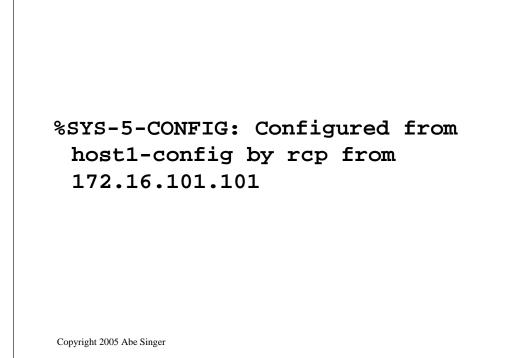
Some useful log messages

this is the classic example: file system full



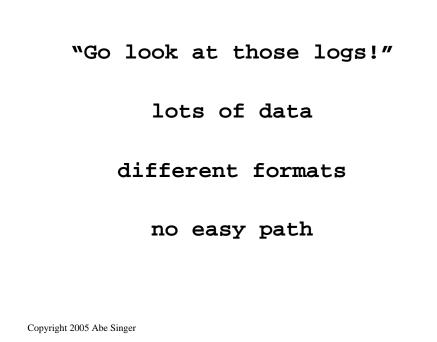
an example of a failed attack attempt

this was used in the matrix



and an example of an IOS system being reconfigured

which might be something you'd want to know about if it wasn't supposed to be reconfigured



The log problem:

Many system administrators have been told to "go figure out those logs

. It's a daunting task – there's an awful lot of data, little of which seems to be useful or pertinent, at least at first glance.

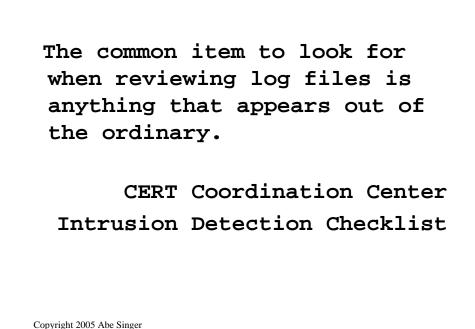
If the sysadmin keeps going at all, she tends to build a monitoring system based on that relatively random data that's showed up since the beginning,

and the data is differing formats

some difficult to work with

and there's no easy tried-and-true plug-it-in way of getting results

but we're going to try and make it easier

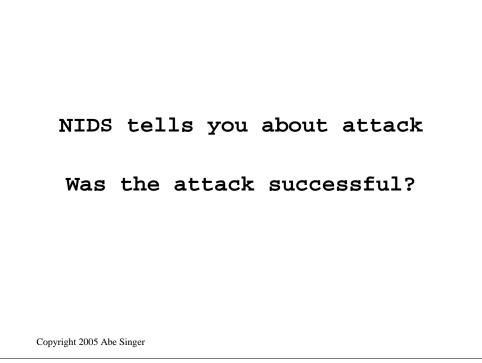


Copyright 2005 Abe billger

CERT has some sage advice:

Great advice from CERT, if you know how to tell what's "out of the ordinary." First of all, there is a lot of data to wade through. on most OSes and applications, we observe that administrative and security-relevant events form a small fraction of the total volume of log data, often less than 5%.

it's actually really hard to know what's "ordinary"



why NIDS is not enough

"I don't need no stinkin' logs, my *<security widget of the month>* will tell me when something important is happening." And it's true enough that most general-purpose computer systems aren't very good at detecting and recording potentially malicious behavior without help. However, while security-specific devices like network intrusion detection systems and firewalls make it easier to notice malicious activity, they don't eliminate the need for collecting, analyzing and archiving host-based logs.

. Having the IDS doesn't mean that you can discard your host-level logs. It just lets you know particularly good times to go look at them.

Jan 2 16:19:23 host.example.com snort[1260]: RPC Info Query: 10.2.3.4 -> host.example.com:111 Jan 2 16:19:31 host.example.com snort[1260]: spp_portscan: portscan status from 10.2.3.4: 2 connections across 1 hosts: TCP(2), UDP(0)

Copyright 2005 Abe Singer

for example, here's an message from snort:

it shows a portscan and connectoins to portmapper. but doesn't tell you what actually happened

rpc.statd[351]: gethostbyname error for
^X÷ÿ¿^X÷ÿ¿^Y÷ÿ¿^Y÷ÿ¿^Z÷ÿ¿^Z÷ÿ¿^[÷ÿ ¿bffff750
804971090909090687465676274736f6d616e79
7265206520726£7220726£66
bffff718
bffff719 bffff71a
bffff71b

looks like someone attempted a buffer overflow

So at this point, the sysadmin of the victim machine knows that his host machine was scanned for a vulnerable service, and from this *syslog* message she knows that the attacker executed a buffer overflow attack. But things get tricky here. For the vast majority of applications on UNIX and Windows, any log message that's created by an application undergoing a buffer overflow attack is a sign that *the attack failed*. If the attack is successful, it usually interrupts the normal workflow of the victim application *before* the log message is written out.

```
Jan 02 16:20:25 host.example.com
  adduser[12152]: new user:
  name=cgi, uid=0, gid=0,
  home=/home/cgi, shell=/bin/bash
Jan 02 16:22:02 host.example.com
  PAM_pwdb[12154]: password for
  (cgi/0) changed by ((null)/0)
```

Copyright 2005 Abe Singer

These lines – showing the creation of a new user named cgi and the associated password creation – reveal that the perpetrator of the buffer overflow in the previous example "got r00t." As user names go, cgi is a choice that the attacker probably hoped would be unremarkable amongst the other UNIX user names, which are frequently associated with processes and applications rather than people. But cgi is different -- it has UID=0, indicating that the account has superuser privileges, unlimited access to the host machine.

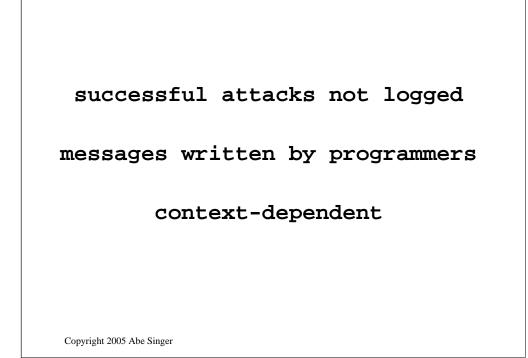
As if that wasn't bad enough, the password for cgi was changed by a UID 0 user with a null login. That's a really bad sign. In the vast majority of situations, UID 0 users are associated with specific user accounts, because that's how you record users doing system administration. In this particular case, the attacker was dropped into a shell with UID 0 privileges after successfully executing the buffer overflow. This particular line of log data is the only thing that definitively records an activity executed within that shell.



So I said a *lot* of data, how much are we talking about?

SDSC logs millions of lines per day, several Gb per week

not counting web logs Some places log several Gb per *day*



And logs can suck. For instances, Successful attacks are often not logged

Log messages vary in quality, and not designed for machine parsing. Logs are writen by programmers, who often don't think about how they're gonna be used

What's "interesting" is very dependent on your environment

what's interesting to one person may be totally boring to another.

Generate (good) logs

Collect logs

Analyze logs

Copyright 2005 Abe Singer

what does it take?

basic strategy:

we're going to talk about understading logs basic logging indentifying sources of log information and

, and look for ways to improve their quality

we'll look at centralized logging infrastructure ot collect everything together in one place

and talk about archiving and preserving it

What's in a Log?

Copyright 2005 Abe Singer

record of an event

format

timestamp

Copyright 2005 Abe Singer

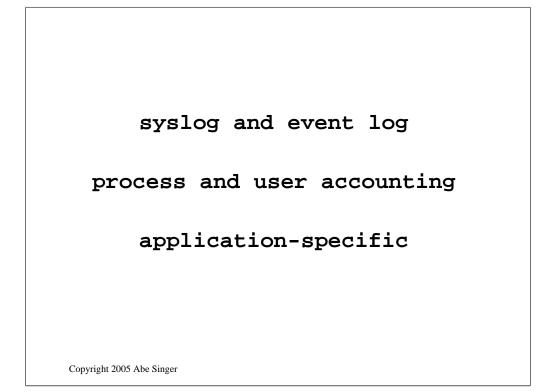
Understanding logs

what is a log?

a record of an event in time.

logs have some comon properties. They all have some sort of format., be it text or binary

key elements are a timestamp (useless without one) and some description of what happened



some different types of logs

syslog and the event log

we're going to talk mostly about syslog

pacct, wtmp, ptmp

application specific: web, IDS, FW, VPN, etc.

Aug 30 09:56:26 www.example.com
sshd[22124]: Could not
reverse map address 10.1.2.3

Copyright 2005 Abe Singer

log formats: syslog

has timestamp (note no year or time zone) hostname, service name, and PID

format varies between different systems, but basically like this

head	abe	pts/4	0.00	secs	Mon	Мау	23	12:34
lastcomm	abe	pts/4	0.00	secs	Mon	May	23	12 : 34
Copyright 2005 A	he Singer							

process accounting logs

here's all the data that's actually stored, notice that there's a lot more than lastcomm tells you

abe pts/1 Wed May 18 08:47 - 16:59 (08:11) abe pts/2 Wed May 18 08:47 - 16:59 (08:11) abe pts/3 Wed May 18 08:47 - 16:59 (08:11) abe :0 Wed May 18 08:47 - 16:59 (08:11) abe pts/5 Tue May 17 10:19 - 18:21 (08:01) abe pts/4 Tue May 17 09:07 - 18:25 (09:17) abe pts/3 Tue May 17 08:34 - 18:25 (09:50) May 23 17:08 abe :0 May 23 17:08 abe pts/1 May 23 17:08 abe pts/0 May 23 17:08 abe pts/2 abe pts/3 May 23 18:46 Copyright 2005 Abe Singer

examples of the output of last and who

Copyright 2005 Abe Singer

the wtmp record structure

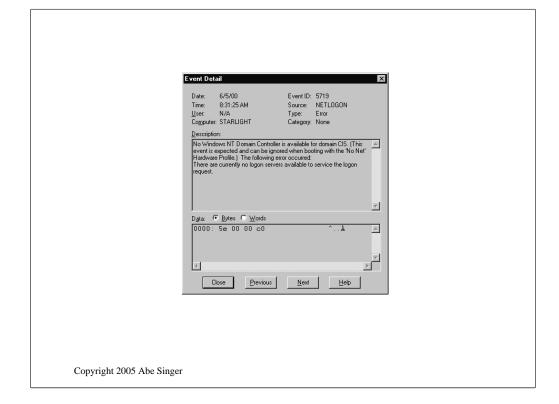
80.60.35.143 - - [16/May/2005:01:53:31 -0700] "GET /robots.txt HTTP/1.0" 404 1024 80.60.35.143 - - [16/May/2005:01:53:33 -0700] "GET /agenda.shtml HTTP/1.0" 200 2694 64.242.88.50 - - [16/May/2005:02:22:33 -0700] "GET /agenda.shtml HTTP/1.1" 200 2694 66.249.64.66 - - [16/May/2005:03:49:22 -0700] "GET /robots.txt HTTP/1.0" 404 1024

logs from an apache web server, notice that this has a year and a regular format although it can still be difficult to parse

Date	Time	Source	Category	Event	User	Computer
6/5/00	6:40:07 PM	EventLog	None	6006	N/A	STARLIGHT
6/5/00	3:03:47 PM	Application Popup	None	26	N/A	STARLIGHT
6/5/00	10:53:09 AM	EventLog	None	6005	N/A	STARLIGHT
6/5/00	10:53:09 AM	EventLog	None	6009	N/A	STARLIGHT
6/5/00	10:51:51 AM	EventLog	None	6006	N/A	STARLIGHT
① 6/5/00	10:46:07 AM	Print	None	20	tbird	STARLIGHT
6/5/00	10:33:43 AM	EventLog	None	6005	N/A	STARLIGHT
6/5/00	10:33:43 AM	EventLog	None	6009	N/A	STARLIGHT
6/5/00	10:32:24 AM	EventLog	None	6006	N/A	STARLIGHT
left 6/5/00	8:31:25 AM	NETLOGON	None	5719	N/A	STARLIGHT
6/5/00	8:30:41 AM	EventLog	None	6005	N/A	STARLIGHT
6 6/5/00	8:30:41 AM	EventLog	None	6009	N/A	STARLIGHT
• 6/5/00	8:31:02 AM	Dhcp	None	1005	N/A	STARLIGHT
6 6/5/00	8:17:50 AM	EventLog	None	6006	N/A	STARLIGHT
6 6/5/00	8:16:17 AM	EventLog	None	6005	N/A	STARLIGHT
6/5/00	8:16:17 AM	EventLog	None	6009	N/A	STARLIGHT
6 6/5/00	8:13:56 AM	EventLog	None	6005	N/A	STARLIGHT
6/5/00	8:13:56 AM	EventLog	None	6009	N/A	STARLIGHT
6 6/5/00	8:15:01 AM	EventLog	None	6006	N/A	STARLIGHT
6 6/5/00	8:12:11 AM	EventLog	None	6006	N/A	STARLIGHT
6 6/5/00	8:10:44 AM	EventLog	None	6005	N/A	STARLIGHT
6/5/00	8:10:44 AM	EventLog	None	6009	N/A	STARLIGHT
6/5/00	8:10:53 AM	NETLOGON	None	5721	N/A	STARLIGHT
() 6/5/00	8:08:58 AM	EventLog	None	6006	N/A	STARLIGHT
6 6/5/00	8:02:03 AM	E∨entLog	None	6005	N/A	STARLIGHT
6/5/00	8:02:03 AM	EventLog	None	6009	N/A	STARLIGHT
6 6/5/00	8:00:18 AM	E∨entLog	None	6006	N/A	STARLIGHT
6 6/5/00	7:54:10 AM	EventLog	None	6005	N/A	STARLIGHT
() 6/5/00	7:54:10 AM	EventLog	None	6009	N/A	STARLIGHT

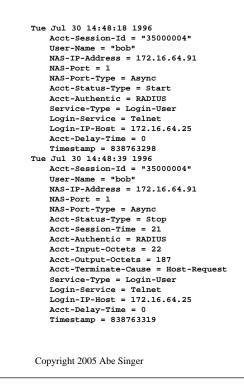
The windows event log main page

Severity of an event is indicated by the icon on the far left hand side of the window. A blue icon indicates diagnostic information that requires no action. Yellow indicates a warning that may require attention, but does not severely impact the ability to use the system. Red indicates an error that will probably make the system or service unavailable.



event detail

To retrieve more information about a particular event, select the item of interest, then under the "View" toolbar item, select "Details." This translates the numerical error to a human-readable message.



RADIUS accounting records from a Livingston PortMaster:

notice that they take up multiple lines, a bit more work to parse and deal with

Basic Logging

Copyright 2005 Abe Singer



so why syslog? why do we spend so much time with something so crappy?

well, it's universal

– comes installed with all unix systems

various devices supports it (like cisco routers)

and, lots of apps

already use it

/etc/syslogd.conf: *.debug /var/log/fulllog kill -HUP <syslogd-pid>

Copyright 2005 Abe Singer

getting basic logging working

edit syslogd.conf, add this line:

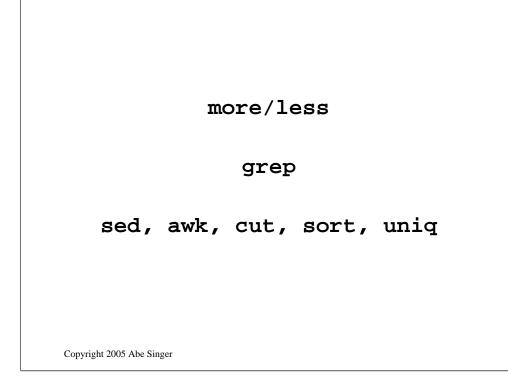
turns all all logging

then send a HUP to the syslog daemon

```
Aug 30 12:34:56 host.example.com syslogd: restart
Aug 29 18:16:44 www.example.com syslogd 1.4.1#10: restart.
Aug 29 18:20:01 www.example.com PAM_unix[19784]: (cron)
session opened for user smmsp by (uid=0)
Aug 29 18:20:01 www.example.com /USR/SBIN/CRON[19785]: (smmsp)
CMD (test -x /usr/share/sendmail/sendmail &&
/usr/share/sendmail/sendmail cron-msp)
Aug 29 18:20:01 www.example.com PAM_unix[19784]: (cron)
session closed for user smmsp
Aug 29 19:00:01 www.example.com PAM_unix[19869]: (cron)
session opened for user abe by (uid=0)
```

Copyright 2005 Abe Singer

Here's an example of what you see in the file notice the first message is syslog restarting



basic tools for working with logs.

start with more (or less)

grep is incredibly useful.

use it with –i

but it can take a long time on large files

sed and awk are perfectly useful as is cut, sort, uniq.

And then there's perl...

be very careful about using "vi" to look at your logs.

fail, refuse
error, warning
panic
restart
su, sudo
passwd
Copyright 2005 Abe Singer

stuff to look for

failures and things refused

error, warning messages

panic

things restarting

privileged access

password

Servers
Desktops
Routers and Switches
Firewalls, IDS, VPN's, oh my!
Copyright 2005 Abe Singer

identifying source of log informaiton.

You can look at it two ways, one is, what devices you have, or what services.

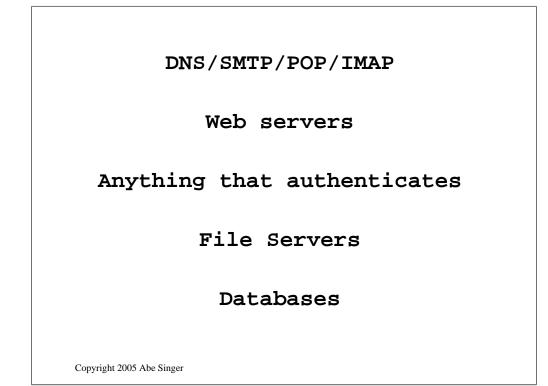
So what you got?

servers

desktops

routers and switches

and other stuff



and what sort of services might be interesting

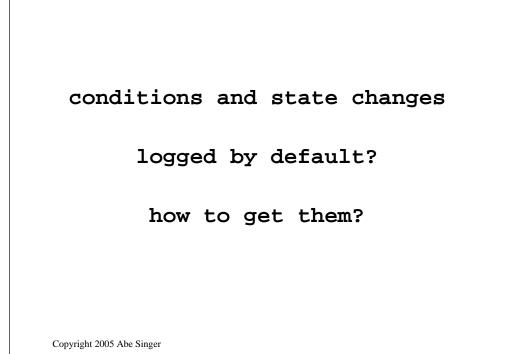
there's core infrastructure services...

of course web servers

anything with authentication

file servers are important, often the core

databases for them database folk



and what do you want to know about them?

What conditions or "state changes" indicate malicious activity, component failure, or significant admin activity?

Do default logging mechanisms detect and record them?

If not, can we make them easier to detect?

check configurations of applications. some allow you to set logging levels and types

tcp-wrappers						
iptables						
logdaemon						
logger roll your own						
Copyright 2005 Abe Singer						

some ways you can get better logs

tcp-wrap things, even those that are open to the world

useful for detecting probes on unused ports

use iptables to log "interesting" interesting traffic

but be careful what you ask for!

the logdaemon suite of tools

replaces b0rken r-commands with ones that log the remote host (porcupine.org)

and then there's logger,

hathor:/var/log# logger "this space intentionally left blank" hathor:/var/log# Oct 27 13:05:41 local@hathor tbird65: [ID 702911 user.notice] this space intentionally left blank

Copyright 2005 Abe Singer

logger

UNIX command line utility writes arbitrary messages to syslog

As we'll see in the configuration section, the logger utility makes it possible to get any data that can be expressed as text into the local system's logging stream.

Centralized Logging

Copyright 2005 Abe Singer



Centralizing Your Logs

Why?

easier to archive

easier to correlate

log preservation if host is attacked

Mixed

homogenous or mixed?
security, reliability
Best of One
Copyright 2005 Abe Singer

what kind of environment do you have?

Homogeneous or mixed?

Homogeneous unix: lucky you Built in mechanisms

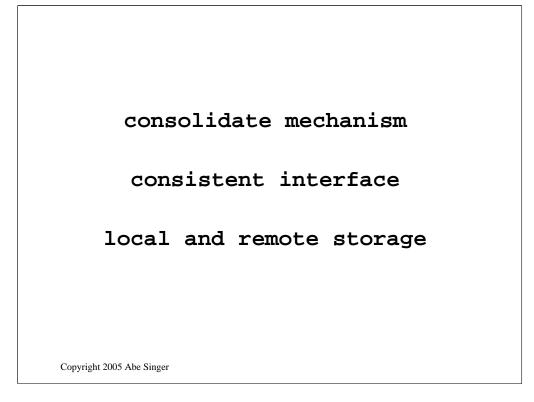
Mixed environment: syslog may not be a good choice security reliability

syslog may be the only choice

most supported logging mechanism

So it's clearly the best choice!

In that infamous "Best of One" category...



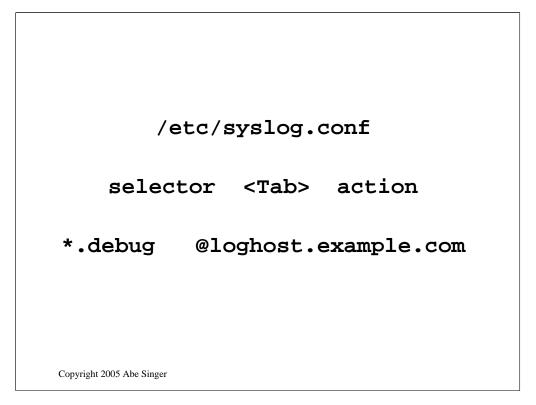
The goal here isn't to convince everyone on the planet to use *syslog*. But it's been around a while, it is extremely flexible, and most of its features (and problems!) are common to other logging mechanisms. It's a good model for how logging on all sorts of devices is performed.

Consolidated audit mechanism for UNIX kernel and application messages

Gives application and OS developers a consistent interface for reporting significant events

Allows local or remote storage of messages

which is really important for a centralized architecture



/etc/syslog.conf controls how much data is recorded, and what becomes of it syslog.conf format: selector <Tab> action selectors indicate what's sending the message, and what criticality the message has

A sample /etc/syslog.conf file from a Linux system reporting to a central loghost:

```
# Log all kernel messages to the console.
# Logging much else clutters up the screen.
#kern.*/dev/console
*.* @172.18.1.34
# Log anything (except mail) of level info or higher.
# Don't log private authentication messages!
*.debug;mail.none;authpriv.none /var/log/messages
# The authpriv file has restricted access.
authpriv.* /var/log/secure
# Log all the mail messages in one place.
mail.* /var/log/maillog
```

auth
authpriv
cron
daemon
kern
lpr
mail
news
syslog
user
uucp
local0-local7
Copyright 2005 Abe Singer

facility - the application or system component that generates a log message

syslog standard facilities:

kern - kernel user - application or user processes (default if facility not specified) mail/news/UUCP/cron - electronic mail/NNTP/UUCP/cron subsystems daemon - system daemons auth - authentication and authorization related commands lpr - line printer spooling subsystem mark - inserts timestamp into log data at regular intervals local0-7 - 8 facilities for customized auditing syslog - internal messages generated by syslog itself authpriv - non-system authorization messages * -- all facilities except "mark"

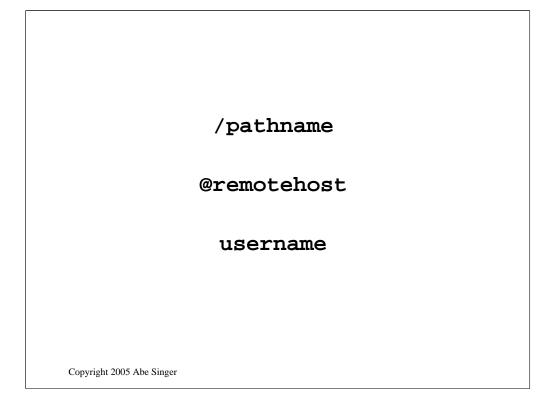
emerg
alert
crit
err
warning
notice
info
debug

Copyright 2005 Abe Singer

levels are chosen by the programmer

syslog levels are nominally defined as: emerg - system is or will be unusable if situation is not resolved alert - immediate action required crit - critical situations warning - recoverable errors notice - unusual situation that merits investigation; a significant event that is typically part of normal day-to-day operation info - informational messages debug - verbose data for debugging

Levels are sometimes expressed numerically, with 0 representing emerg (the most severe and least frequent) and 7 representing debug (the least severe and most verbose).



action - what's done with a message once it's received from a facility

actions usually represent destinations – message is written to a local file, a syslog daemon on another system, the system console, or a user console

An action may be specified as

•a file on the local computer (for instance, */var/log/messages*)

Log anything (except mail) of level info or higher.

Don't log private authentication messages!

*.debug;mail.none;authpriv.none /var/log/messages

•the IP address or hostname of a remote system running *syslog* (designated by an @ and the hostname or IP)

```
# Log all system messages to the remote loghost.
*.* @172.18.1.34
```

•a user's login ID (only works if the user is logged in)

 $\ensuremath{\texttt{\#}}$ Send emergency messages to third and root

*.emerg tbird,root

<tab> not <space>

Copyright 2005 Abe Singer

An oddity to remember

Many *syslogds* require <Tab> as delimiter, not whitespace, & die gory, unpleasant, hard-to-detect deaths if <Tab>s are not present

Fixed in SDSC-syslog, syslog-ng, *sysklogd*, some OS implementations (FreeBSD)

SDSC High Performance *syslog* – http://security.sdsc.edu/software/sdsc-syslog/

sysklogd - http://freshmeat.net/projects/sysklogd

syslog-ng - http://www.balabit.com/products/syslog_ng/

Caveat Loggor

Copyright 2005 Abe Singer

syslog only records what you've told it to record

Vast majority of events on a system are *not* recorded – events must generate logs to show up in log monitoring

Failed attacks often leave tracks;

successful attacks are often only recorded indirectly

No default limitations on data sources (users or processes), so *all* log data is inherently unreliable

Nothing to prevent forged data from being inserted into data stream

Limited number of actions possible on receipt of a particular message

To put this another way, "you can't know what you don't know." Most default configurations of audit systems record relatively small amounts of information about the actions of users on the system – primarily because if all actions are recorded, the amount of audit information generated rapidly exceeds the system's storage capacity. We'll discuss a few ways to balance the need for forensic information on system use with the limited computing resources available within most organizations.

In addition, a lot of information that would be very useful when analyzing a successful attack – such as records of network connections – requires the addition of third party applications (like *tcpwrappers* and *tripwire*) to a

	syslog-ng	
	modular-syslog	
	SDSC-syslog	
Copyright 2005 Al	be Singer	

syslogd replacements

Improved ability to filter and redirect inbound log messages Integrity checks on locally-stored logfiles Store more information about log data and events Fix that whole <Tab> problem Retain compatibility with classic *syslog*

syslog-ng: most popular replacement; allows forwarding over TCP; remembers forwarding addresses; more granular message filtering

modular syslog: a syslog replacement that includes data integrity checks, easy database integration, and output redirection using regular expressions

syslog-ng: http://www.balabit.com/products/syslog_ng/

modular syslog: http://www.corest.com/products/corewisdom/CW01.php. The article at http://ezine.daemonnews.org/200112/log_protection.html is a good layman's introduction to the mechanisms *modular syslog* uses for its integrity checks.

Other syslog replacements are cataloged at http://www.loganalysis.org - click

which OS?

which syslog?

which features?

Copyright 2005 Abe Singer

Decisions to make about loghost

Which operating system?

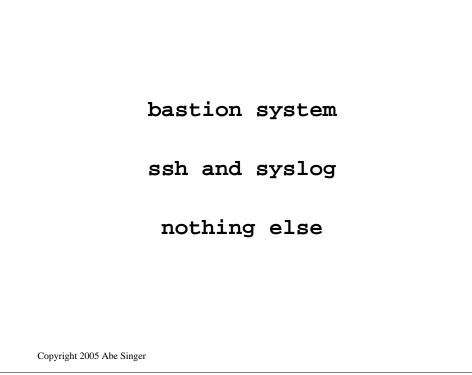
Most experience = easiest to harden vs.

Genetic diversity

Assuming syslog, which syslog?

Assuming *syslog*-the-protocol, out of the box, or (crypto, authentication) enhanced security?

A couple members of the Log Analysis mailing list use OpenVMS as the platform for their log servers. They collect the data over serial connections and use VMS tools to parse and monitor the data. It's certainly the case that there are far fewer hacker tools for breaking into VMS – despite its unfortunate association with Kevin Mitnick and friends – than there are for more commonly deployed operating systems like Solaris or Windows.



WHAT IS A LOGHOST?

Bastion system running limited services:

archives and processes audit data

SSH or other secure protocol for administrative access

and does nothing else

For real paranoids: hide syslog configuration file

Or use a syslog replacement

Useful references: *Identify and enable system and network logging mechanisms*

http://www.cert.org/security-improvements/practices/p041.html

Configuring and using syslogd to collect logging messages on systems running Solaris 2.x

http://www.cert.org/security-improvements/implementations/i041.08.html

separate file systems
write-once media
document processes
Copyright 2005 Abe Singer

Loghosts should have separate partitions for log data and operating system data and binaries. This way, an attacker can't take down the entire loghost by filling its root partition, by sending spoofed *syslog* data.

It's important to document all of the processes you use to build and manage your loghost. If you have to use your log data in court, this documentation helps convince judge and jury that you have a reliable datastream. For legal purposes, chain of evidence means that you can verify where the log data is at all times, that data transfers between personnel are documented at all times, and that data transfers between locations are documented at all times.



or separate files?

Copyright 2005 Abe Singer

syslog configuration on loghost: are new log messages dumped into common message file,

or into specific files based on facility, or files/destinations based on severity?

Might want mail, Web (client & server), FW network connection logs handled separately

Mail server logs, proxy and Web server access logs, and firewall network connection records tend to be large, and relatively uninteresting – at least, they tend not to have a lot of *oh-my-god-page-me-at-3:13am* events. So parsing them off line is relatively safe, and will save processing capacity on your parsing system for the "real" events.

Single loghost

relay

stealth

Copyright 2005 Abe Singer

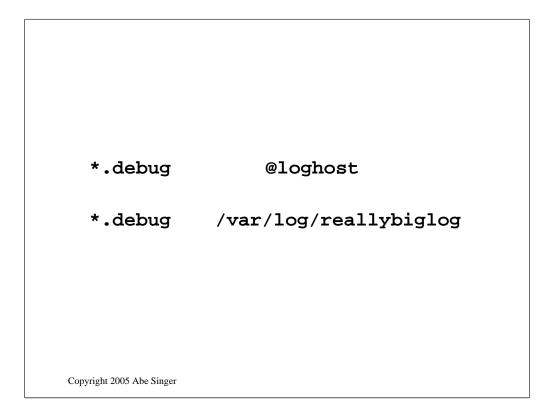
Popular Architectures

Single Central Loghost

Relay architecture – remote systems report to loghosts in branch; branch loghosts forward to central location for processing & archiving

Stealth logging for DMZ networks – monitoring Web, email servers

Logging over SSH for confidential data collection within private network

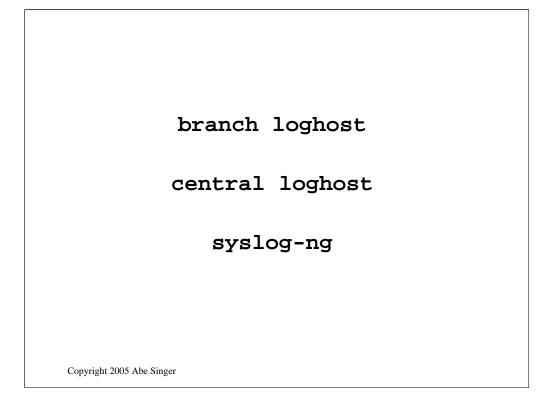


setup for a single central loghost

clients send logs to loghost

and loghost dumps them to a file

can be a good idea to also log locally on the client machines



relay architecture described

Branch office loghosts: receive data from branch office servers, localhost; forward to central loghost

Central loghost: receive data from branch office loghosts; write to archive; process data

syslog-ng

to preserve source info

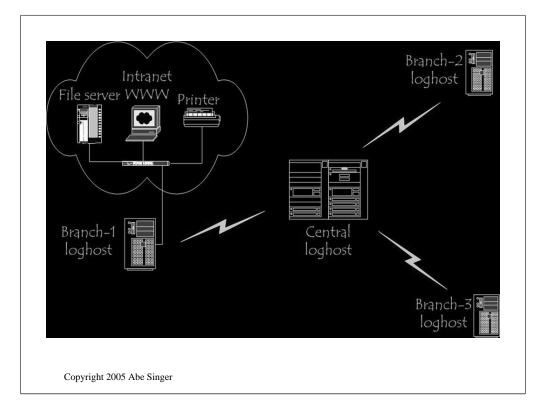
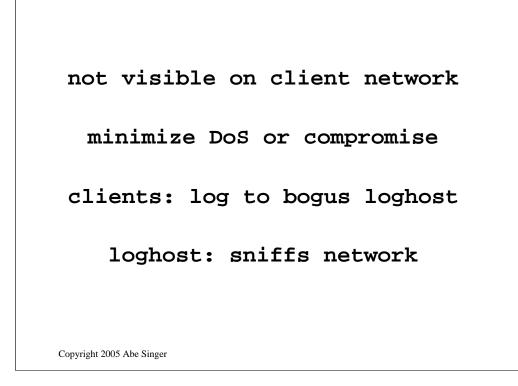


diagram of a relay architecture

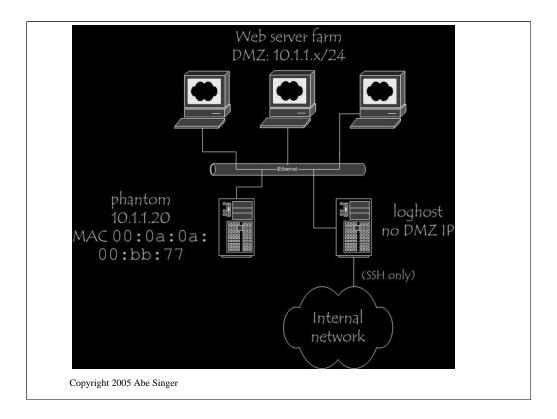


Stealth loghost

To collect data in places where you need to minimize chance of network-based DoS, or compromise of log server

Configure hosts and applications to log to a non-existent but valid IP address on DMZ

One more pretty good idea from Lance Spitzner, especially useful for honeypot servers (decoy systems set up to collect information about malicious activity) and production DMZ environments. An introduction to the idea is on line at http://www.linuxjournal.com/modules.php?op=modload&name=NS-lj-issues/issue92&file=5476s2



The idea is that the publicly-visible systems – the Web servers – will be configured to log to a "phantom" loghost, with IP address 10.1.1.20 and MAC address 00:0a:0a:00:bb:77. That system's not really there, making it pretty nearly impossible to break into (I'd say *completely impossible*, but we all know that's unrealistic). The "real" loghost has a network interface in promiscuous mode on the DMZ network – it eavesdrops on the UDP *syslog* traffic and records everything using *tcpdump* or Snort or something like that.

```
arp -s 10.1.1.20 00:0a:0a:00:bb:77
tcpdump -i exp0 -s 1024 -w
dmz.logs.date dst port 514
plog
```

Configure Web servers with bogus *arp* entry for phantom logserver:

Loghost DMZ interface – no IP address, in promiscuous mode, connected to hub or span port on switch

Don't forget to add your static *arp* entry to the system's local start-up scripts, so it will continue to log successfully after reboots.

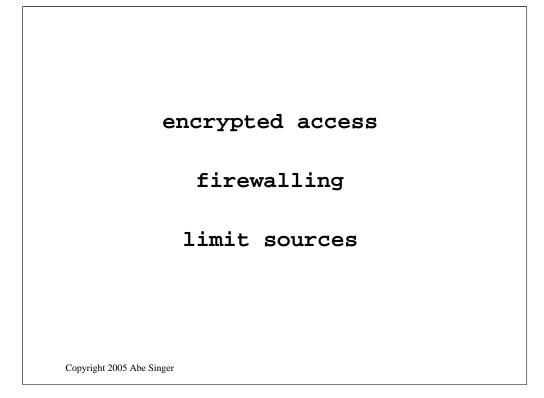
tcpdump puts interface into promiscuous mode unless told otherwise.

Assume loghost's stealth interface is *exp0*

tcpdump -i exp0 -s 1024 -w dmz.logs.*date* dst port 514

tcpdump - http://www.tcpdump.org

OR USE PLOG



some things to secure your loghost

Use encryption to limit access (via SSH tunnel, or one of the secure *syslog* replacements)

Built in firewalling on loghost (ipchains, iptables, etc)

Limiting which machines are allowed to send data to the loghost makes it a little harder for people to try to fill your loghost disks with garbage data. If you do this, be sure you allow SSH traffic to the server, at least from your own workstation! Again, configuration details are available in the linuxsecurity.com article referenced above.

have a good time

ntp

mark facility

Copyright 2005 Abe Singer

time is important

Accurate time-keeping simplifies analysis and event correlation

UNIX and Windows implementations of Network Time Protocol at http://www.ntp.org/downloads.html

List of public timeservers at http://www.eecis.udel.edu/~mills/ntp/clock1a.html

or use a GPS dongle like me 😊

mark facility produces internal timestamps at intervals selected by the admin useful for verifying that logging is up and running, estimating lags in message delivery or other time synchronization problems\

EventReporter

backlog

Copyright 2005 Abe Singer

Third-party tools required to send Event Log data to remote loghost Pure *syslog* clients:

> http://www.eventreporter.com BackLog http://www.intersectalliance.com/projects http://www.sabernet.net/software/ntsyslog.html Perl module Win32::EventLog – allows external access to EventLog API

EventReporter and BackLog both provide a graphical interface as well as command line or registry edit capability. NTsyslog is command line only and is not (apparently) being maintained any more.

Log Analysis

Copyright 2005 Abe Singer

	Space	
	Cpu	
	A plan	
Copyright 2005 Abe Singer		

basic log analysis strategy

you're gonna need some CPU

some disk space

and a plan for what to do with it

triage

parse-reduce-parse

analyze

Copyright 2005 Abe Singer

Danger Will Robinson Deal with later Ignore (well, kind of)

triage means a first pass at weeding out the important stuff

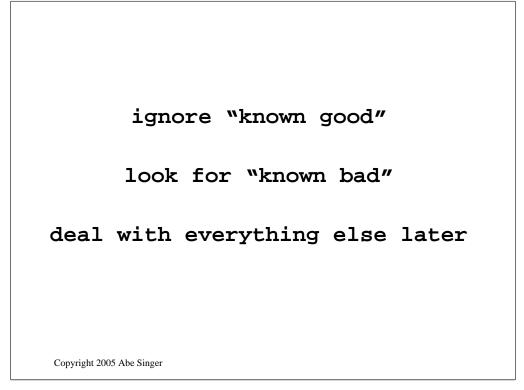
separate into

stuff you need to know about right away, like attacks

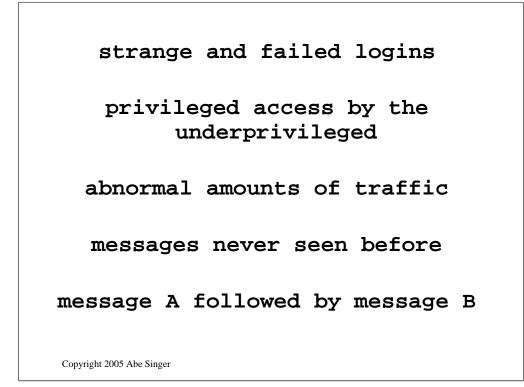
stuff to deal with later: status information, resource utilization

and stuff to ignore

although you don't really want to ignore it for some reasons



Then there's Marcus Ranum's



some not-so-easy things to look for

strange and failed logins

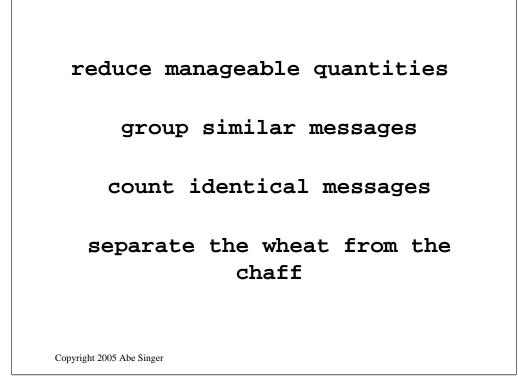
privileged access by the underprivileged

abnormal amounts of traffic

messages never seen before

message A followed by message B

or not followed by B



log reduction is about getting log data down to more manageable quantities

the basic steps are to....

group similar messages for further processing

reduce identical messages to a sample and the number of occurences

and basically separate the wheat from the chaff, get down to the useful pieces of information and get rid of the entropy

parse headers "normalize" sort/uniq build templates extract the juicy bits

an approach to data reduction that I use:

first, separate out the headers, which is harder than it looks.

then normalize (for lack of a better word)

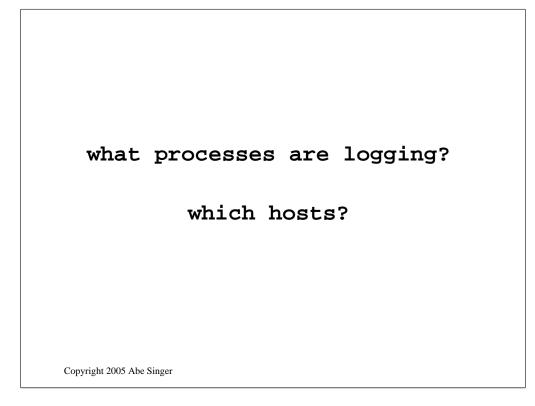
lower-case, remove whitespace, replace IP addrs with placeholders

then you can sort/uniq it

doing this much can reduce the data a *lot*

then you can start building patterns to match messages

cuz the ultimate goal is to get the meaty parts, like remote IP address



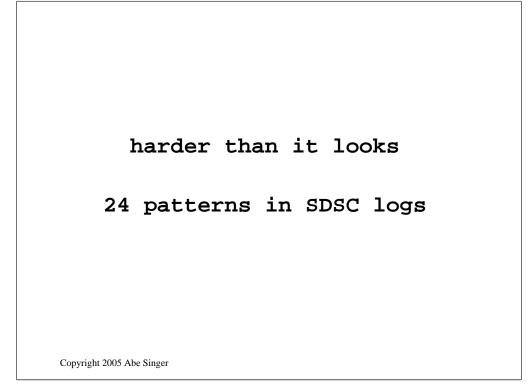
one of hte first things you can do to get a handle on your logs

what process are logging?

how many? (375 at SDSC)

and which hosts are logging?

this takes a good ability to parse log headers



identifying headers is hard

cuz there's a lot of different formats

I've identified 24 different types in SDSC's logs and that's not perfect

```
HOST last message repeated NUM time
FQDN Message forwarded from HOST: last message
repeated NUM time
FQDN Message forwarded from FQDN: SERVICE[PID]:
FQDN Message forwarded from HOST: SERVICE[PID]:
FQDN Message forwarded from HOST: SERVICE:
FQDN Forwarded from HOST: SERVICE[PID]:
FQDN Forwarded from HOST: SERVICE:
FQDN Forwarded from HOST: SERVICE:
FQDN WORD: [id NUM kern.WORD]
FQDN -- SERVICE[PID]: root ?login on \S+
FQDN \^Mpanic[cpuNUM]
FQDN FQDN SERVICE[PID]:
```

Copyright 2005 Abe Singer

FQDN HOST SERVICE[PID]: REAL] SERVICE[PID]: FQDN WORD SERVICE[PID]: FQDN SERVICE[PID]: FQDN NUM: HOST NUM: HOST NUM: FQDN SERVICE: HOST SERVICE[PID]: HOST SERVICE: FQDN SERVICE version: HOST SERVICE version: FQDN FQDN HOST WORD ... NUM

Copyright 2005 Abe Singer

logbarf

chops timestamp

matches patterns

outputs fixed-set of fields

computationally expensive

Copyright 2005 Abe Singer

so I wrote a tool called logbarf

which chops off the timestamp

matches against all the patterns

outputs delimited fields

in a variety of formats

but it's pretty computationally expensive

4 hours to process a week's worth of data

but useful to parse on the lfy

and very useful for separating out message bodies



Copyright 2005 Abe Singer

so eventually you realize that you need to know

what do I want to ignore?

what do I want to look for?

which leads you to realize that you want a list of all

the messages that you could see, so you can pick the "interesting' ones

separate by service
"reduce" data
start writing patterns
weed out matches
lather, rinse, repeat
Copyright 2005 Abe Singer

so my approach to getting to the list of messages is to divide and conquer

first, separate out message by service.

much easier to pattern match that way

then reduce the data as described above

then start writing patterns

weed out the matches from your file with grep $-\!v\,-\!f$

and repeat the process until you have a complete list it takes some work

%14-7	From	agetty	cmdtool	dtexec
-bash	JSED	anacron	cron	dtlogin
-sh	PBS_Server	apmd	crond	dtmail
3dmd	RMCdaemon	arserverd	crontab	dtsession
3w-xxxx	SMmonitor	atd	ctcasd	explorer
<158>watch.cgi	SUNWnc.relay	atftpd	cthags	exportfs
<15>root	SunMC-SLM	auth_Manager	cthagsglsm	fam
<22>spamd	TrendProvider		cthats	flashprom
ACEAGENT	Worm	autofs	Cups	fsr
ACESERVER	Xsession	automount	Cvs	ftp
AceComm	Xsgi0	automountd	daily_admin	ftpd
CATALINA	_USR_SBIN_CRON	bash	dd	ftpd.logd
CROND		boost.py	devfsadmd	ftpsd
ConfigRM	acsss	bootpd	dgld	gatekeeper
DB2	adm	c2	dhclient	gdm
Eclock	afpd	cfengine	dhcpd	
FCP	agent	cfingerd	dhcrelay	gdm-binary
Copyright 2005 Abe	e Singer			

a sampling of some of the services running at SDSC

Subject	^Mpanic[cpu386]_thread=2a10409dd40
hardmon	_usr_sdsc_apps_sudo-1.6.3p3_NOKRB_bin_sudo
s3khc	Content-Transfer-Encoding
rz	sshd.cfsaved
slapd	xemacs-20.4
spnkeyman	userhelper
Copyright 2005 Abe S	Singer

~200 just for ssh lots and lots of work would be nice to automate

so how many patterns are we talking about?

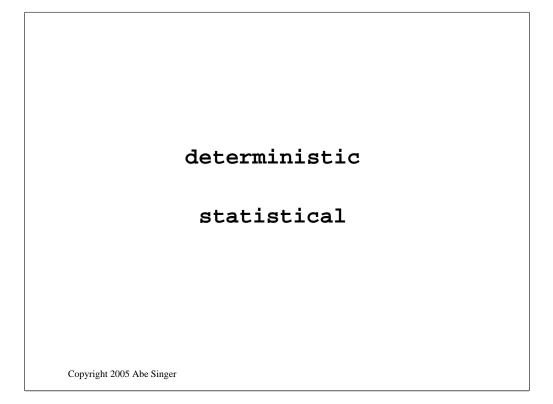
I came up with 200 for SSH

in one weeks worth of data

but it took a lot of work

it would be nice to have something better that was automated

so you can focus on other stuff but it's a really hard problem



so now that you have your data where you want it, let's tal about some analysis techniques

there's two categories of analysis

deterministic

where you know what you're looking for

and statistical

where you're looking for relationships in the data more than just "look for these things together"

data mining and the more complicated things are usually statistical

single-line matching

multi-line matching

Copyright 2005 Abe Singer

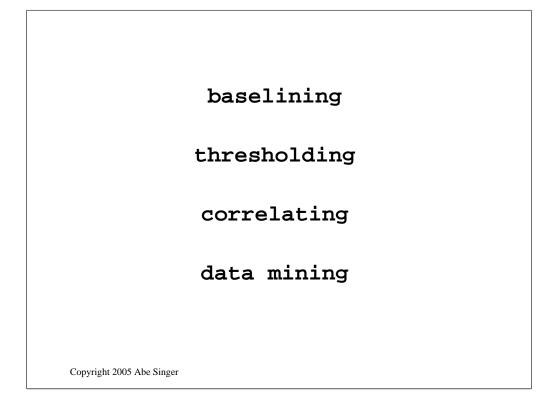
deterministic analysis

basically looking for a known message

and doing something, including counting and summarizing

and then the same sort of thing with multi-line matching

which still involves knowing what you're looking for



statistical analysis is used for things like

baselining

thresholding

correlating

and other data mining techniques such as clustering, pattern discover, etc.



basic determinist approach:

something happens, causes one or more log messages to be generated

those messages are matched against a set of know messgaes

when a match is made, do something

the something could be:

page send email trigger process ignore

	swatch	
	logsurfer	
	SEC	
	LOGS	
Copyright 2005 Abe Singer		

some "analysis tools", although they don't really do analysis

swatch

٢

logsurfer

sec

LOGS

many others at loganalysis.org

```
ignore /Media load or eject failed/
ignore /named-xfe4r .* connect for zone .* failed: Connection
  (refused|timed out)/
watchfor /fail/ mail address=abe subject="Alert: fail"
watchfor /statd: attempt to create/ mail address=alerts
  subject=""tmp/bob attempt"
watchfor /./ pipe "cat - >> /somewhere/unknown'
```

examples using swatch

log-surfer and SEC if line-A and line-B if line-A more than N times if line-A and not line-B contexts

if ya wanna do multi-line matching and anything fancy, you need logsurfer or SEC (or LOGS)

they can do things like

if line-A and line-B

if line-A more than N times

if line-A and not line-B

contexts

multiple sources

exec and use output

"variables"

scheduling

multi-line per event

Copyright 2005 Abe Singer

some cool things about SEC

multiple sources for input

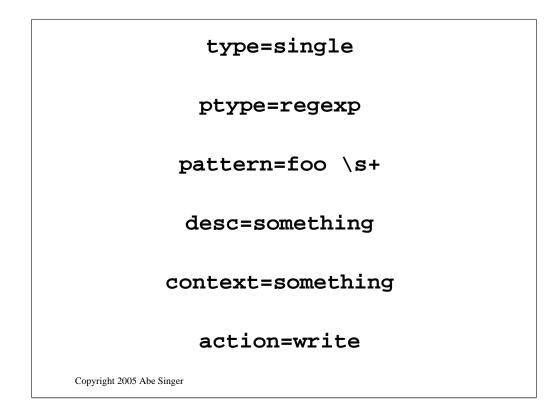
exec and use output

user-definable "variables"

cron-type scheduling

multi-line config per even match

and it's written in Perl!



SEC syntax looks like this:

```
type=single
-----
ptype=regexp
-----
pattern=foo \s+
-----
desc=something
-----
context=something
-----
action=write
```

```
type=Calendar
time=* * * * *
desc=$0
context=SSHDLOGINS
action=report SSHDLOGINS logbarf2 | /sshd.logins;
  delete SSHDLOGINS
type=single
ptype=regexp
pattern=sshd.*Accepted .* for .* from .*
desc=$0
action=add SSHDLOGINS $0
type=single
ptype=regexp
pattern=sshd.*log: .* authentication accepted .*
  for login to account .* from .*
desc=$0
action=add SSHDLOGINS $0
Copyright 2005 Abe Singer
```

some example code that track ssh logins

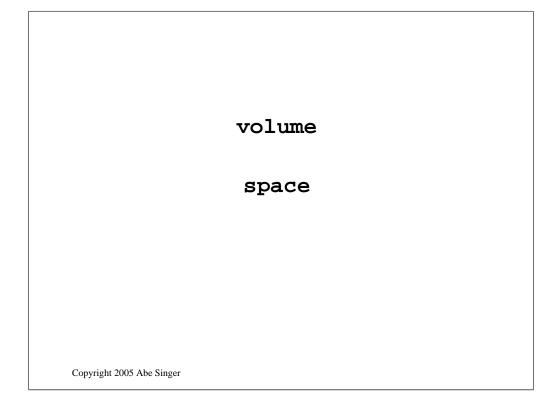
data is put in a context as it's matched, then once per

minute (due to volume), it's piped to a program that parses the data, matches against some databases, and outputs the result.

Eventually it will pipe right into a database

http://www.ranum.com
retail
nbs
Copyright 2005 Abe Singer

some other tools that might be found useful for this sort of things



a quick note on sticking things in a database

does it scale?

we're takling millions of records per day

can the database even handle indexing and loading them?

can it do queries efficiently enough?

and then there's the space it takes up, remember it's some multiple of the amount of data you put in, inlcuding indexes and stuff

the answer is "maybe" but test it out before you hose your production database system

Attack Signatures

Copyright 2005 Abe Singer

<133>EvntSLog:423: [AUS] Fri Oct 05 11:59:09 2001: HANDCUFFS/Security (624) - "User Account Created: New Account Name: tbird New Domain: HANDCUFFS New Account ID: S-1-5-21-1647595427-22557637-1039276024-1001 Caller User Name: Administrator Caller Domain: HANDCUFFS Caller Logon ID: (0x0,0x2B79) Privileges - "

Copyright 2005 Abe Singer

This space intentionally left blank.

<133>EvntSLog:424: [AUS] Fri Oct 05 11:59:09 2001: HANDCUFFS/Security (626) - "User Account Enabled: Target Account Name: tbird Target Domain: HANDCUFFS Target Account ID: S-1-5-21-1647595427-22557637-1039276024-1001 Caller User Name: Administrator Caller Domain: HANDCUFFS Caller Logon ID: (0x0,0x2B79) "

<133>EvntSLog:425: [AUS] Fri Oct 05 11:59:09 2001: HANDCUFFS/Security (628) - "User Account password set: Target Account Name: tbird Target Domain: HANDCUFFS Target Account ID: S-1-5-21-1647595427-22557637-1039276024-1001 Caller User Name: Administrator Caller Domain: HANDCUFFS Caller Logon ID: (0x0,0x2B79) "

Copyright 2005 Abe Singer

This space intentionally left blank.

```
Sep 12 12:13:39 2000 f_cf a_acladm
t_acl_change p_major pid: 21734
ruid: 0 euid: 0 pgid: 21734 fid:
1021694 cmd: 'cf' domain: Admn
edomain: Admn acl_admin: tbird
acl_op: modify acl_table: acl
acl_data: {'ignore': 0, 'name':
'ssh_ext_soc'}
```

You wouldn't know it by looking, but this is an audit message generated by a Sidewinder firewall. An access control list entry was modified – a rule named 'ssh_ext_soc' was changed from "ignore" status (i.e., don't enforce this rule) to "active." The majority of information in this log entry relates to process identifications on the firewall and the security compartments which are proprietary to Sidewinder.

These kinds of messages are subtle. If the configuration change was something you knew about, that's one thing – but if it happened without your knowledge or whatever level of authorization you require, it could be very bad news indeed.

Feb 26 17:47:28 moose.sj.counterpane.com root: 26Feb2001 17:47:28 accept localhost >daemon useralert product MAD proto ip src elendil dst moose additionals: attack=blocked_connection_port_scanning

MAD = Malicious Activity Detection, Checkpoint's module to scan its own log files and look for signs of, well, malicious activity. It's not very widely used, but it is there. MAD uses the FW-1 management console to perform thresholding tests on the network connection data it's collecting, allowing it to for instance detect X denied connections in a given period of time from the same source IP address.

```
[error] SSL handshake failed: HTTP
spoken on HTTPS port; trying to
send HTML error page
[error] OpenSSL: error:1407609C:SSL
routines:SSL23_GET_CLIENT_HELLO:
http request [Hint: speaking HTTP
to HTTPS port!?]
```

Apache/mod-SSL worm discovered 13 Sept 2002; exploits buffer overflow in SSL v2

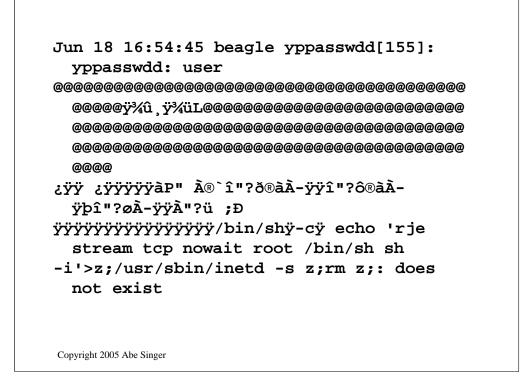
This little gem only shows up when the Slapper exploit probes an Apache server running the then-current, *patched* version of OpenSSL, 0.9.6g. The new code handles the buffer overflow data correctly. As is frequently the case, when the exploit hits a vulnerable system, it works and leaves no evidence in the Apache logs or in *syslog*.

For more information: http://www.counterpane.com/alert-i20020915-001.html

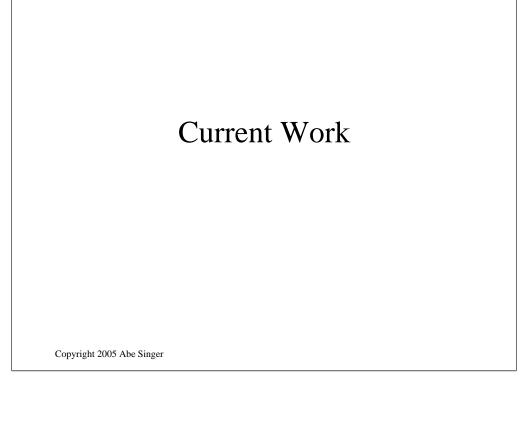
289010633 2003-01-09 00:18:41.423 xxxxx.ad.uky.edu AUTH/SEC WARNING 138161:Thu Jan 09 00:18:40 2003: XXXXX/Security (529) - "Logon Failure: Reason: Unknown user name or bad password User Name: administrator Domain: PAFU-EYWAKTYSNO Logon Type: 3 Logon Process: NtLmSsp Authentication Package: NTLM Workstation Name: PAFU-EYWAKTYSNO"

Copyright 2005 Abe Singer

Frank Solomon of the University of Kentucky points out that failed login attempts from non-local or unknown domains are almost always a sign of someone conducting a brute force atttack on user accounts. Don't you have a domain called PAFU-EYWAKTYSNO????



This is, of course, all one line.



baselining, anomaly detection comprehensive list of patterns how to generate?

Copyright 2005 Abe Singer

remember how I said it would be nice to automagically generate patterns?

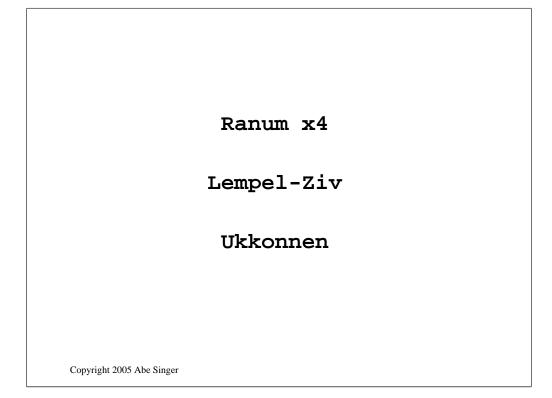
let me tell you about some work I'm doing

first, my goals are to get baselining and anomaly detection

but to get that, I need a comprehensive list of patterns

I have a *lot* of data to work with, 8 years worth

so how can i get a list of patterns bvy analysing my data?



Some approaches that were tried

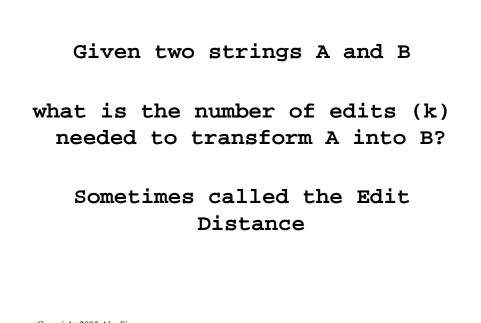
Marcus Ranum tried some statistical analysis statistical analysis of tokens by position

called x4. The remains of it are available on his website

I tried looking at lempe-ziv compression compress repeating sequences of tokens

which gets you partway there, but not enough

Then I found a paper by Ukkonnen on approximate string matching



Copyright 2005 Abe Singer

this is ASM:

given two strings

how many edits (replacements, insertions, deletions)

does it take to get from A to B

this is known as the edit distance

or hamming distance, or just "k" ukkonnen applied to strings I did it to tokenized logs



and this is my approach

message bodies only, for one service

normalize as described above

use first message as template

group messages with $\mathbf{k} < \mathbf{N}$


separate non-matching


lather, rinse, repeat

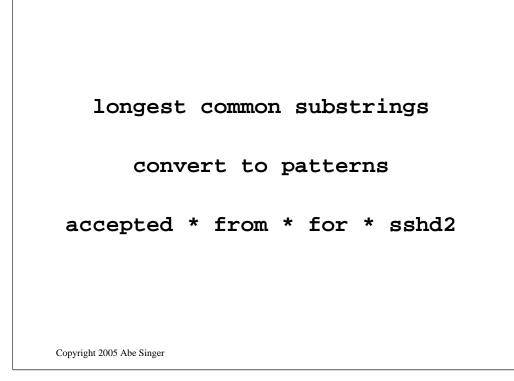
```
1,257,000 Original messages
~4000 normalized | sort -u
160 approximate matches
```

and these were my results with a weeks worth of ssh messages

1,275,000 original messages over 4000 normalized down to 160, which is close to what I got by hand (different set)







So here are my next steps:

derive longest common substrings

produce patterns for future matching

they should look like:

accepted * from * for * sshd2
----stay tuned for smoe results and working code

That's All Folks!

Copyright 2005 Abe Singer